

Source: 2023 Statewide Laborshed Survey, Iowa Workforce Development

#### WORK LOCATIONS OF THE EMPLOYED

#### TYPES OF WORK LOCATIONS

68% work from an employer location (at least part-time)

23% work from home (at least part-time)

160/0 work from a customer job site (at least part-time)

140/0 travel (at least part-time)

\*These categories will not total 100% as respondents could indicate all types of locations where they work (multiple response).

#### PRIMARY PLACE OF WORK

63% work from an employer location

170/0 work from home

 $12^{0}$  work from a customer job site

80/0 trave

\*These categories will total 100% as respondents indicated the single, primary place they work.

## COMPARISON OF TELEWORKERS & TRADITIONAL WORKERS

Where teleworkers are defined as those who indicated they primarily work from home and traditional workers are defined as those who indicated they primarily work at an employer location.





TRADITIONAL WORKERS

45

MEDIAN AGE

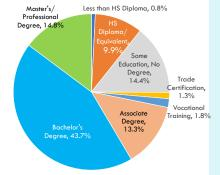
43



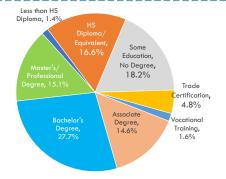
GENDER







E D U C A T I O N L E V E L





### COMPARISON OF TELEWORKERS & TRADITIONAL WORKERS

Where teleworkers are defined as those who indicated they primarily work from home and traditional workers are defined as those who indicated they primarily work at an employer location.





# TRADITIONAL WORKERS

22%

LIKELY TO CHANGE EMPLOYMENT

31%

19% Better Wages 16% Career Change TOP REASONS
TO CHANGE JOBS

19% Better Wages 13% Employer Layoff

\$24.00/hour \$80,000/year

MEDIAN WAGES

\$21.00/hour \$72,000/year

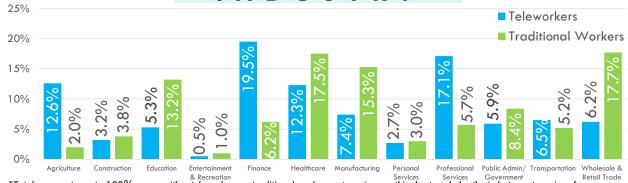
32%

SELF-EMPLOYED

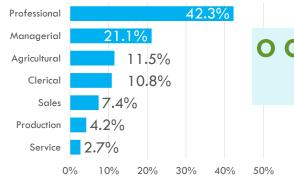
9%

JOB SEARCH RESOURCES
Internet
IowaWORKS Centers

lowaWORKS Centers
Networking
Newspapers
Private Employment Services



\*Totals may not sum to 100% across either teleworkers or traditional workers categories, as this chart excludes the industry categories of 'active military duty' and 'other'.



O C C U P A T I O N A L C A T E G O R Y

