





EAST CENTRAL IOWA LWDA

Executive Summary

RELEASED 2023

WORKFORCE NEEDS ASSESSMENT



East Central Iowa LWDA includes the following counties: Benton, Cedar, Iowa, Johnson, Jones, Linn, and Washington

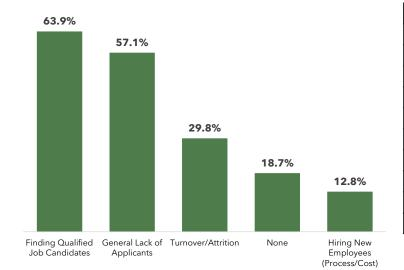
2023 Iowa Workforce Needs Assessment Survey Results for the East Central Iowa Local Workforce Development Area

lowa Workforce Development (IWD) conducted the seventh Workforce Needs Assessment Survey during the fall of 2022 through the spring of 2023. This survey collects information from employers across the state regarding their vacancies, workforce challenges, difficulties in hiring, perceptions of applicants, advertising outlets for job openings, and upcoming retirements—among other questions.

In October of 2022, 25,160 employers operating 39,254 locations in the State of Iowa were contacted and asked to participate in the survey. In the East Central Iowa LWDA, 5,632 locations were contacted. By the end of the survey period (March 2023), IWD received 1,543 responses from employers in the East Central Iowa LWDA, for a response rate of 27.4% (by locations contacted).

WORKFORCE CHALLENGES

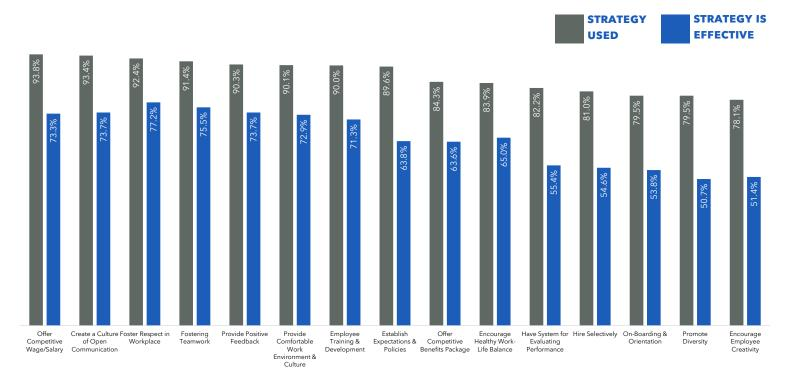
Top five most significant workforce challenges, reported by surveyed employers concerning employees in the past 12 months.



Top 10 responses to workforce challenges, reported by surveyed employers.

EMPLOYER RESPONSE	% USED
Revised Pay Scale	52.0%
Hired a Less Qualified Applicant	41.1%
Expanded Current Employees Responsibilities/Job Duties	40.6%
Increased Recruiting Efforts	37.7%
Chose Not to Fill a Job Opening	27.3%
Increased Overtime for Current Employees	27.2%
Provided Flexible Scheduling	25.9%
Revised Benefits	17.7%
Increased Training	15.0%
Outsourced Work or Used Contract Services	14.2%

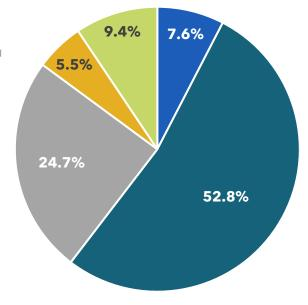
Top 15 employee retention strategies reported by surveyed employers and percentage of employers that found the retention strategies effective.



DIFFICULTIES IN HIRING

Rate the experience of filling job openings in 2022 compared to that of 2021.

- Easier than in 2021
- Same as in 2021
- More difficult than in 2021
- No job openings in 2021
- No job openings in 2022





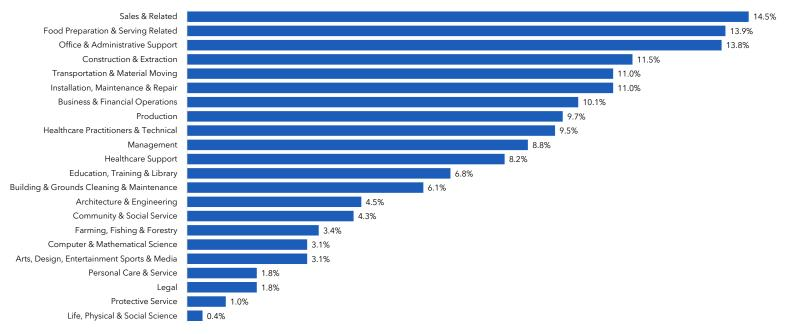
Rate, from "Strongly Disagree" to "Strongly Agree" regarding problems your organization has filling job openings.

ORGANIZATION HAS PROBLEM FILLING POSITIONS DUE TO:	DISAGREE	NEUTRAL	AGREE
Lack of Qualified Applicants	8.6%	19.6%	71.8%
General Lack of Applicants	12.4%	19.4%	68.2%
Wage Applicants are Willing to Accept	29.1%	30.9%	40.0%
Local Competition	26.6%	38.8%	34.6%
Type of Work Involved	32.9%	38.6%	28.5%
Benefit Package Applicants Expect	39.4%	37.8%	22.8%
Hours or Shifts Offered	41.2%	36.8%	22.0%
Lack of Telework/Hybrid Schedule Options	38.4%	48.9%	12.7%

^{*}Ratings of "strongly disagree" and "disagree" were summed and listed under the above "disagree" column. Ratings of "strongly agree" and "agree" were summed and listed under the above "agree" column. Table is sorted by the "agree" column, high-to-low.

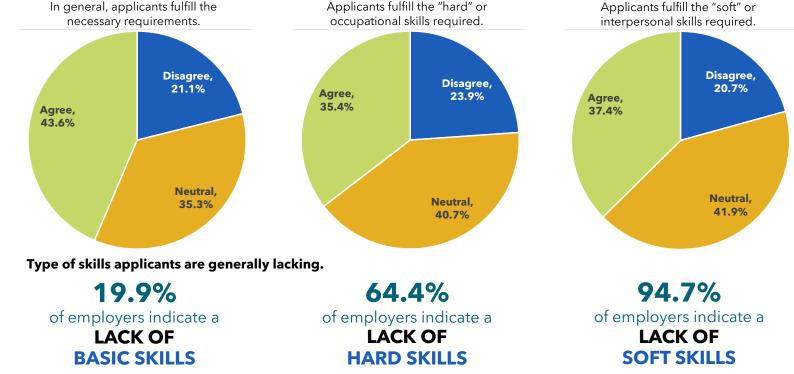
Occupational categories that are the most challenging to find qualified candidates for job openings.

Results for permanent positions only, displayed below



PERCEPTION OF APPLICANTS

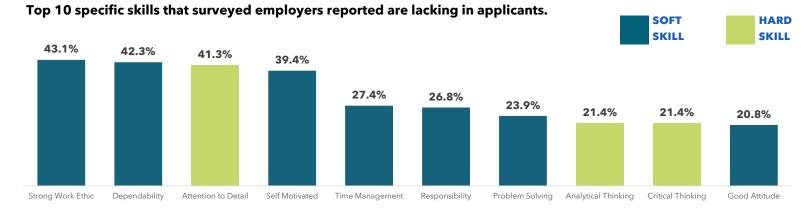
Rate each statement below regarding job applicants.



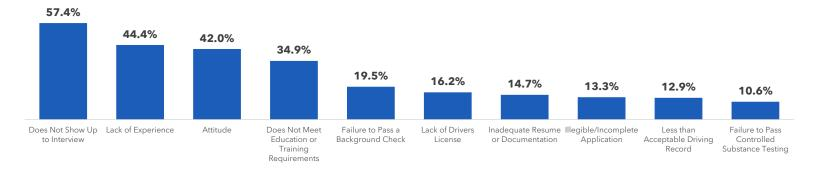
Basic skills: are those skills most commonly developed during elementary and middle school. Examples include: literacy, numeracy, and the ability to locate and read information.

Hard skills: are generally considered to be teachable and measurable abilities, which apply directly to the job. Examples include: critical thinking, data analysis, problem-solving, machine operation, computer literacy, software knowledge, etc.

Soft skills: are most often considered to be skills associated with an individual's habits, personality, and character. Examples include: dependability, honesty, self-motivation, communication skills, time management, teamwork, etc.



Top 10 reasons surveyed employers reported for rejecting an applicant.



RETIREMENTS

Are employee retirements, within the next two years, a concern?

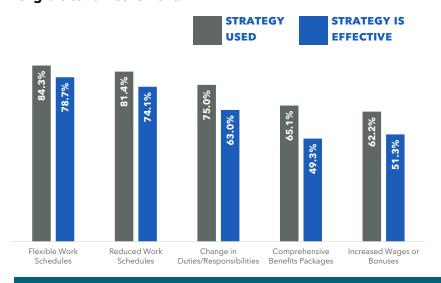
24.4% YES

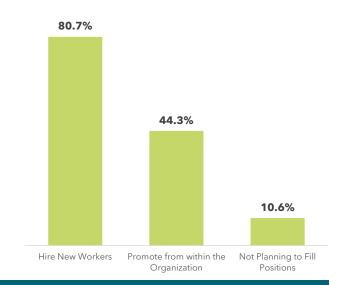
49.7% NO

25.9% NONE, WITHIN NEXT 2-YEARS

Top 5 retention strategies used to retain employees eligible to for retirement.

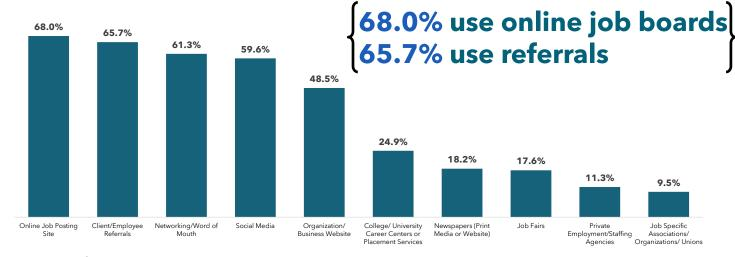
Top plans for filling vacant jobs due to retirements.



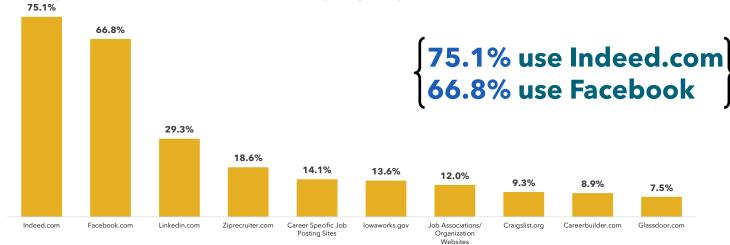


ADVERTISING OUTLETS FOR OPEN JOBS

Outlets used to attract new employees/fill openings.



Social media platforms and websites used to advertise job openings.





Iowa Workforce Development

Labor Market Information Division Research & Analysis Bureau 1000 E Grand Ave Des Moines, IA 50309 workorce.iowa.gov workforce.iowa.gov/wna